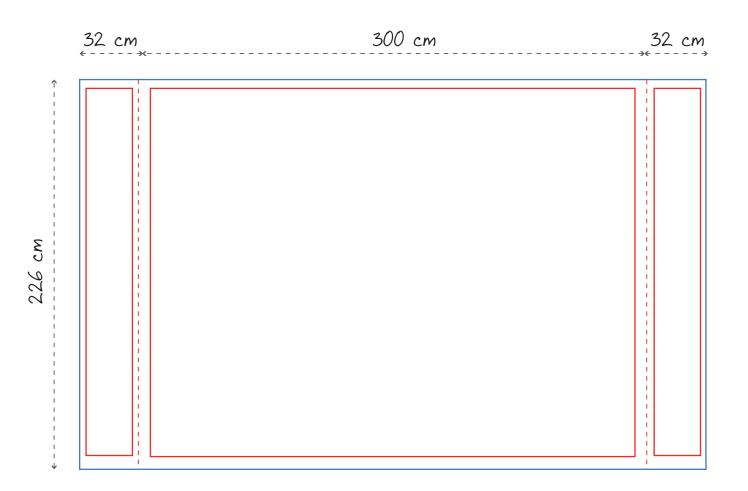


# Velcro Popup-Straight-w/sides



Blue line = BackgroundRed line = Text areaGray line = SizeSewing line

**Any Pantone colors?** 

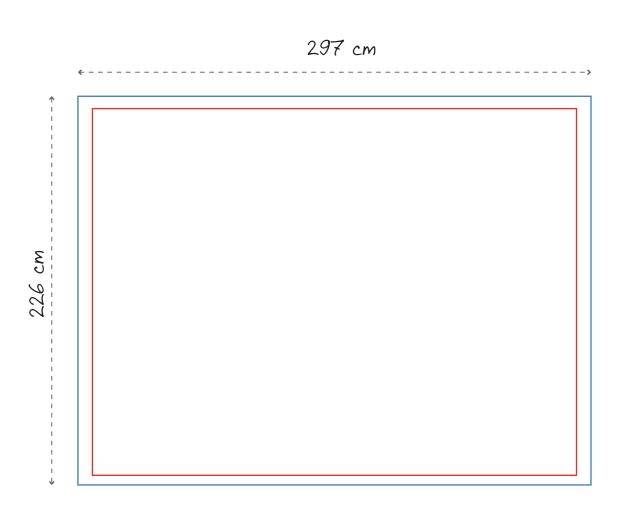
### Have you...?

- ✓ Used CMYK colors?
- ✓ Vectorized your text?
- ✓ Used good quality images?

  Change the size of the your artwork to the
  - Change the size of the your artwork to the real-life size, then scale to 100%. If the image is still clear, you're good to go:) ... or just use vector file.
- Embedded your images?
- Saved your file as .pdf/.ai? (preferred)



# Velcro Popup-Straight



Blue line = BackgroundRed line = Text areaGray line = Size

**Any Pantone colors?** 

#### Have you...?

- ✓ Used CMYK colors?
- ✓ Vectorized your text?
- ✓ Used good quality images?

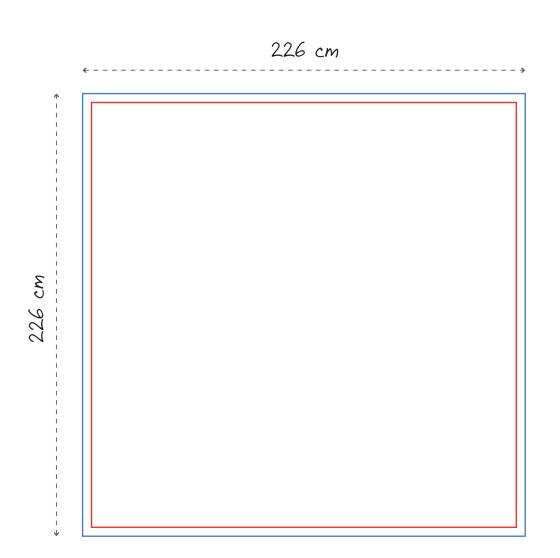
  Change the size of the your artwork to the

Change the size of the your artwork to the real-life size, then scale to 100%. If the image is still clear, you're good to go:)
... or just use vector file.

- Embedded your images?
- Saved your file as .pdf/.ai? (preferred)



# Velcro Popup-Straight



Blue line = BackgroundRed line = Text areaGray line = Size

**Any Pantone colors?** 

## Have you...?

- ✓ Used CMYK colors?
- ✓ Vectorized your text?
- ✓ Used good quality images?

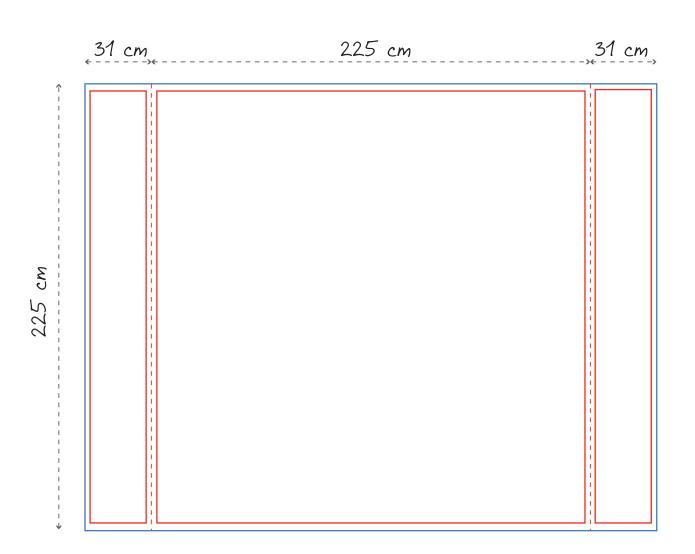
  Change the size of the your artwork to the

Change the size of the your artwork to the real-life size, then scale to 100%. If the image is still clear, you're good to go:) ... or just use vector file.

- Embedded your images?
- Saved your file as .pdf/.ai? (preferred)



# Velcro Popup-Straight-w/sides



Blue line = Background
Red line = Text area
Gray line = Size
Sewing line

**Any Pantone colors?** 

#### Have you...?

- ✓ Used CMYK colors?
- ✓ Vectorized your text?
- Used good quality images? Change the size of the your artwork to the real-life size, then scale to 100%. If the

image is still clear, you're good to go:)
... or just use vector file.

- ✓ Embedded your images?
- Saved your file as .pdf/.ai? (preferred)